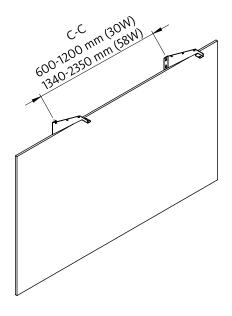
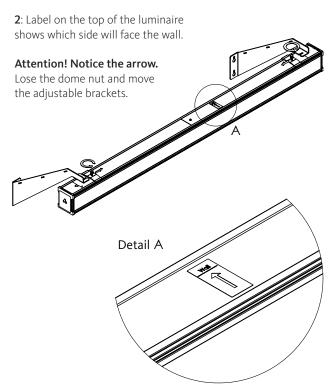


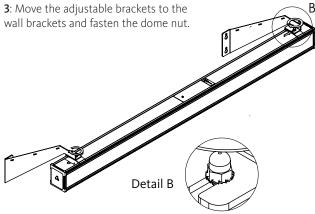
## **Exzite whiteboard**

Installation manual

1: Wall bracket should be installed along the top frame edge of whiteboard.

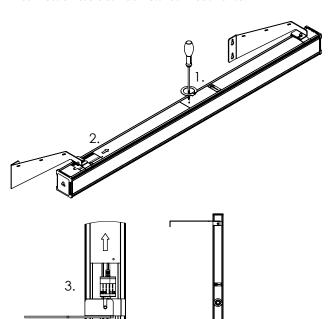








**4**: Open the plate on top by removing the screw in the middle. Plate can be open on both ends. A connection cable can be installed in both ends.



**5**: After installation of connection cable, close the plate and put the screw back in the middle.

