

Œ


Adjust Level

Save Scene

DA-SG-4PM-W

DALI / DSI dimmer switch

Overview



The DA -SG -4PM -W is a single channel controller for DALI or DSI devices. The product has the following controls.

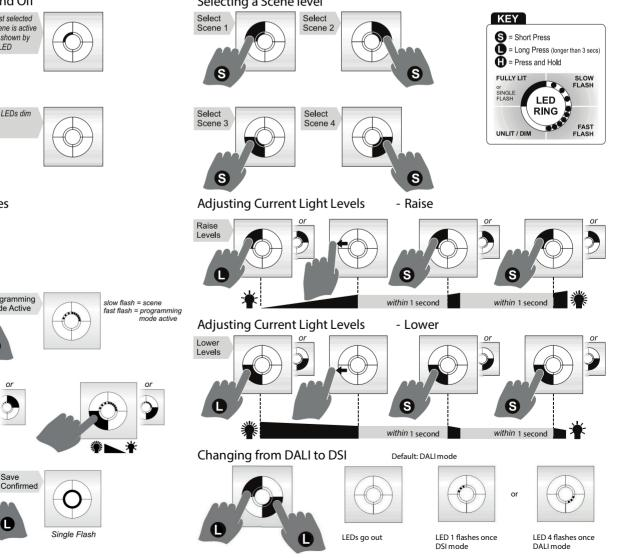
Four buttons that offer 4 lighting levels. The default levels

These levels can be easily changed, see below.

Use either buttons 1 and 2 to raise the light level. Use either buttons 3 and 4 to lower the light level.

Toggle between lights off and last selected Scene. Note: the data sent from the DALI output is in broadcast mode and is not suitable for addressed systems.

Using the dimmer switch



Installation

Remove front cover by using a flathead screwdriver or similar to gently prise off the cover.



Back box Compatibility

The DA -SG -4PM -W is designed to fit both UK and EU style backboxes.





BS4662 square back box

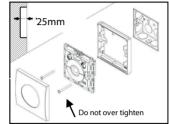
DIN standard round back box

Wiring

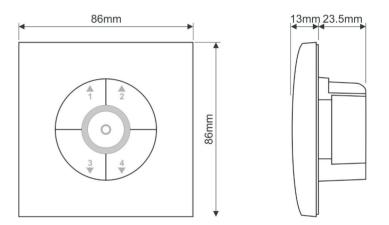
Connect to DALI / DSI device(s) DA-DA+ Neutral (if required)

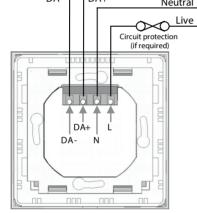
Mounting

Use the extender if there is less than 25mm free space. Note: put the wires through the extender before connectina.



Dimensions





Technical data

Supply Voltage Frequency Power consumption Load Weight Fixing method

230VAC +/ - 10% 50Hz On 528mW, Off 523mW 20 DALI or DSI ballasts 0.1kg Surface fixing : 35mm deep plastic surface mount moulded box. Flush fixing: 25mm steel backbox

Temperature Humidity Material (casing)

Compliance

or 25mm deep cavity backbox. -10°C to 35°C 5 to 95% non -condensing Flame retardant ABS Type Class 2 EMC -2004/108/EC

LVD -2006/95/EC

CE

Part numbers

Dimmer switch Accessories

Part number DA-SG -4PM -W GIFP -ST GIFP -BZ UHS7

Description DALI / DSI dimmer switch - white GI fascia Silver GI fascia Bronze IR user handset

IMPORTANT NOTICE!

This device should be installed by a qualified electrician in accordance with the latest edition of the IEE Wiring Regulations and any applicable Building Regulations.







Due to our policy of continual product improvement CP Electronics reserves the right to alter the specification of this produ

ct without prior notice.