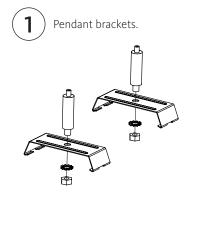
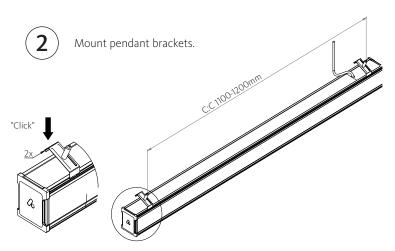


Exzite

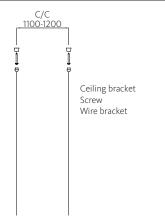
Installation manual





Installation of ceiling mounts for wire

Attach the ceiling brackets with screws designed for the current ceiling. C/C 1100-1200 mm. Screw the wire brackets in the ceiling brackets.



Installation

Lift the luminaire and insert the wire on top of the wire lock.

Adjust to the proper height and cut off the excess wire (approx. 1 cm from the wire lock). The luminaire connection cable can be attached to wire with cable ties.





Installation of whiteboard version

The luminaire should be placed as shown dimensions. X is dimension between the floor and the upper of whiteboard.

